
## Co-Sponsored User Group Field Fees

**Review and Recommend** 



# Agenda

- Background
- Benchmark of Neighboring Agencies
- NBS Peer Review and Cost Analysis
- Recommendation
- Estimated City Revenue
- Questions and Comments



## Background

**Pleasanton Fields and Outdoor Parks** 

- Athletic Fields
- Neighborhood Parks

**Co-Sponsored Sports User Groups** 

 Girls and boys soccer, girls and boys lacrosse, football, baseball, softball, and cricket





## **Benchmark of Neighboring Agencies**

#### Table 1

| Comparison Survey: Co-Sponsored Group Field Rental Fees per Hour |            |        |                    |                      |              |                 |
|--|------------|--------|--------------------|----------------------|--------------|-----------------|
|  | Pleasanton | Dublin | Fremont            | LARPD                | San<br>Ramon | Walnut<br>Creek |
| Natural<br>Grass   | \$0        | \$7    | \$12               | \$17/\$20<br>premier | \$13         | \$33            |
| Synthetic<br>Turf  | \$0        | \$26   | \$29 <b>-</b> \$67 | \$66                 | \$44-65      | N/A             |



#### **NBS Peer Review and Cost Analysis**

Costs for Field Maintenance and Administration

- \$49.96/hour for natural grass fields
- \$79.58/hour for artificial turf fields



#### Recommendation

#### Table 2

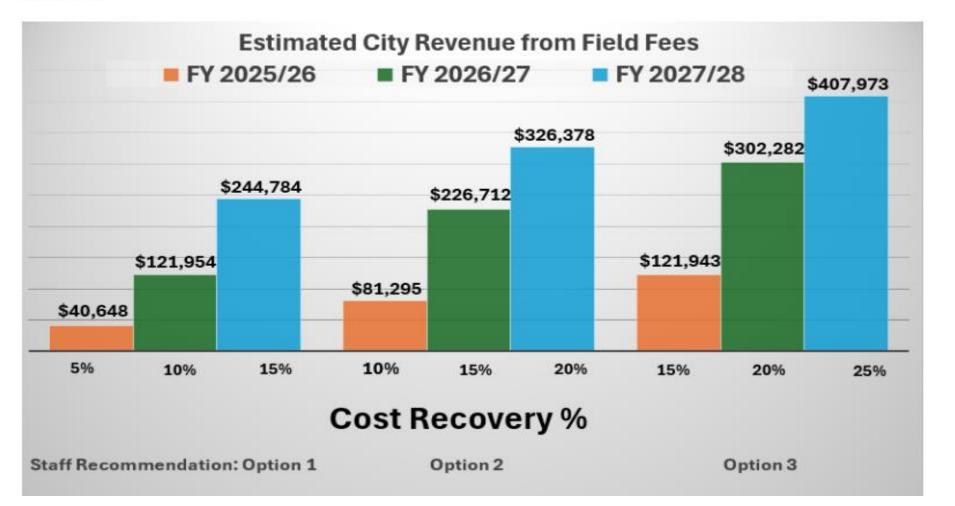
| Natural Grass Fields |              |             |               |  |  |
|----------------------|--------------|-------------|---------------|--|--|
| Fiscal year          | Begin Date   | Rate        | Cost Recovery |  |  |
| 2025/26              | July 1, 2025 | \$2.50/hour | 5%            |  |  |
| 2026/27              | July 1, 2026 | \$5.00/hour | 10%           |  |  |
| 2027/28              | July 1, 2027 | \$7.50/hour | 15%           |  |  |

| Synthetic Turf Fields |                  |              |               |  |  |
|-----------------------|------------------|--------------|---------------|--|--|
| Fiscal Year           | Begin Date       | Rate         | Cost Recovery |  |  |
| 2026/27               | November 1, 2026 | \$8.00/hour  | 10%           |  |  |
| 2027/28               | July 1, 2027     | \$12.00/hour | 15%           |  |  |




#### **Estimated City Revenue**

Table 3





### **Questions and Comments**



| OPTION 1 |   |                               |  |                             |                                 |  |
|----------|---|-------------------------------|--|-----------------------------|---------------------------------|--|
|          | YR 1 Estimate Revenue<br>(No Synthetic - Soccer Starts in<br>March) | Yr 2 Estimate Revenue - Grass | Yr 2 Estimate Revenue Synthetic<br>(Nov-Jun) | Yr 3 Estimate Revenue Grass | Yr 3 Estimate Revenue Synthetic |  |
| Soccer   | \$6,472.50  | \$29,187.50                   | \$17,064.00                                  | \$87,562.50                 | \$39,132.00                     |  |
| BLAX     | \$180.00  | \$360.00                      | \$2,680.00                                   | \$540.00                    | \$4,932.00                      |  |
| CFC      | \$1,032.50  | \$2,065.00                    | \$896.00                                     | \$3,097.50                  | \$1,344.00                      |  |
| GLAX     | \$-   | \$-                           | \$2,424.00                                   | \$-                         | \$3,864.00                      |  |
| PGSL     | \$13,660.00   | \$27,320.00                   | \$680.00                                     | \$40,980.00                 | \$1,020.00                      |  |
| PJFL     | \$1,110.00  | \$2,220.00                    | \$208.00                                     | \$3,330.00                  | \$3,708.00                      |  |
| PLL      | \$18,192.50   | \$36,385.00                   | \$464.00                                     | \$54,577.50                 | \$696.00                        |  |
| TOTALS:  | \$40,647.50   | \$97,537.50                   | \$24,416.00                                  | \$190,087.50                | \$54,696.00                     |  |

