

Val Vista Community Park Design Option 1 2-5 Play Area



Val Vista Community Park Design Option 1 2-5 Play Area









Val Vista Community Park Design Option 1 2-5 Play Area



Val Vista Community Park Design Option 1 5-12 Play Area









Val Vista Community Park Design Option 1 5-12 Play Area

Multi-Sensory Play Elements

- Vestibular (movement and balance)
- Proprioceptive (body position)
- Tactile (touch)
- Auditory (hearing)
- Olfactory

All Children Encouraged to Play Providing a graduated range of challenge

- Grouping similar equipment together
- Offering equipment for multiple age groups
- Providing real choices of play for each child



- Protective, shock-absorbing unitary surfacing
- Wide movement routes
- Smooth, even transitions on and off equipment



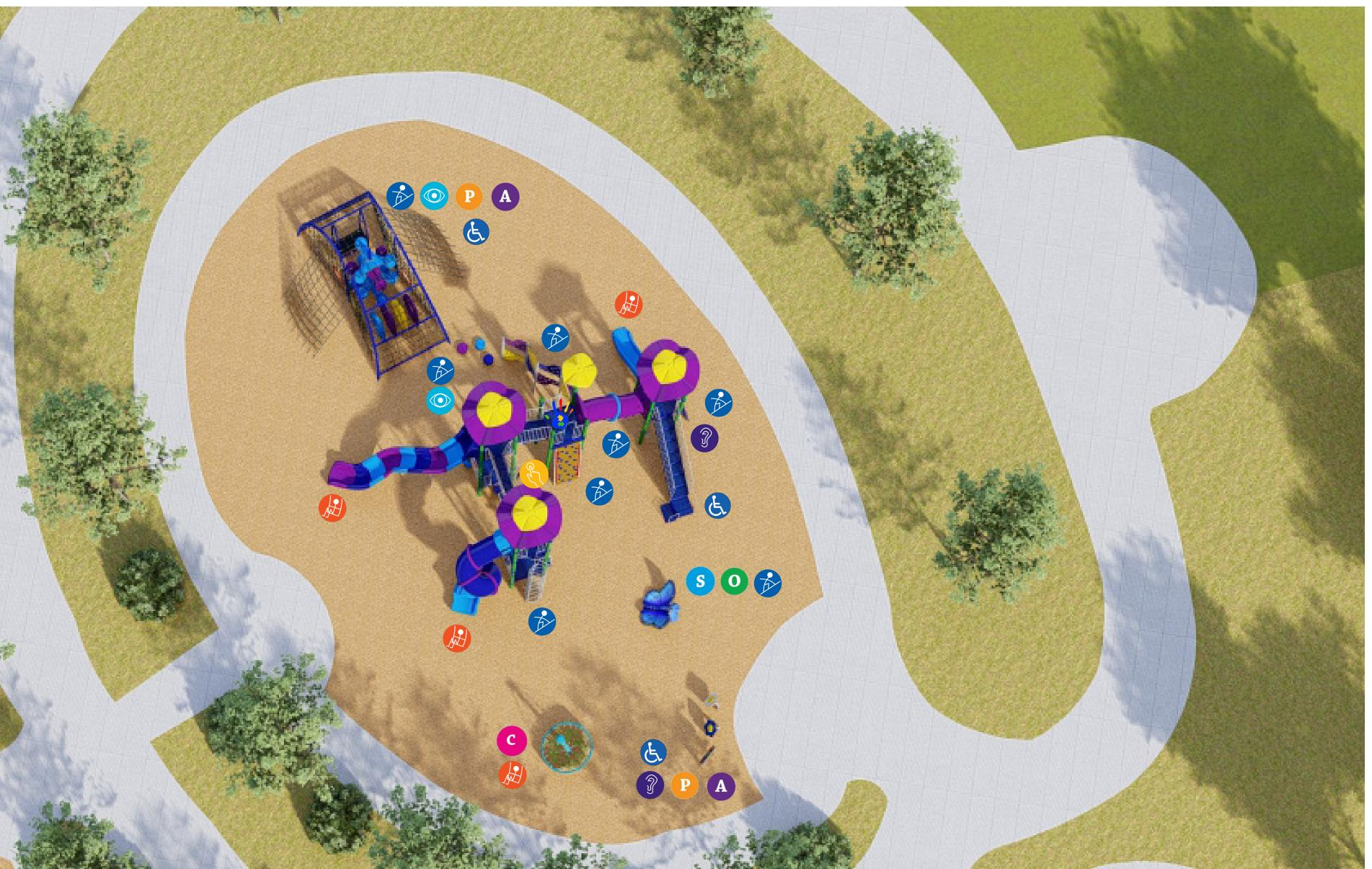
Opportunity for Calm 🖓


- Offering cozy, quite spaces
- Establishing perimeter paths and fences
- Providing a wayfinding system that includes an orientation path

Social Environments

- S Solitary play Children play alone
- Onlooker play Children watch others play but do not engage in play
- Parallel play Children play next to each other but are engaged in their own activities
- Associative play Children are still playing independently but often do the same thing as others
- Cooperative play Children interact together for the purpose of play

Val Vista Community Park Design Option 1 - Elements of Play Play Areas













REVISION

DATE

PARK MENTS

VAL VISTA COMMUNI APENDIX: PLAY AREA IMP

Draft Site
Improvement Plan 10/11/2022

PROJECT NO: 22-1172

DRAWN BY: DT CHECKED BY:

SCALE: 3/32" = 1'-0"

SHEET TITLE

SITE PLAN



0 8' Scale: 3/32" = 1'-0"





Val Vista Community Park Design Option 2 2-5 Play Area



Val Vista Community Park Design Option 2 2-5 Play Area









Val Vista Community Park Design Option 2 2-5 Play Area



Val Vista Community Park Design Option 2 5-12 Play Area









Val Vista Community Park Design Option 2 5-12 Play Area

Multi-Sensory Play Elements

- Vestibular (movement and balance)
- Proprioceptive (body position)
- Tactile (touch)
- Auditory (hearing)
- Olfactory

All Children Encouraged to Play Providing a graduated range of challenge

- Grouping similar equipment together
- Offering equipment for multiple age groups
- Providing real choices of play for each child



- Protective, shock-absorbing unitary surfacing
- Wide movement routes
- Smooth, even transitions on and off equipment



Opportunity for Calm 🖓



- Offering cozy, quite spaces
- Establishing perimeter paths and fences
- Providing a wayfinding system that includes an orientation path
- Social Environments
 - S Solitary play Children play alone
 - Onlooker play Children watch others play but do not engage in play
 - Parallel play Children play next to each other but are engaged in their own activities
 - Associative play Children are still playing independently but often do the same thing as others
 - Cooperative play Children interact together for the purpose of play

Val Vista Community Park Design Option 2 - Elements of Play Play Areas

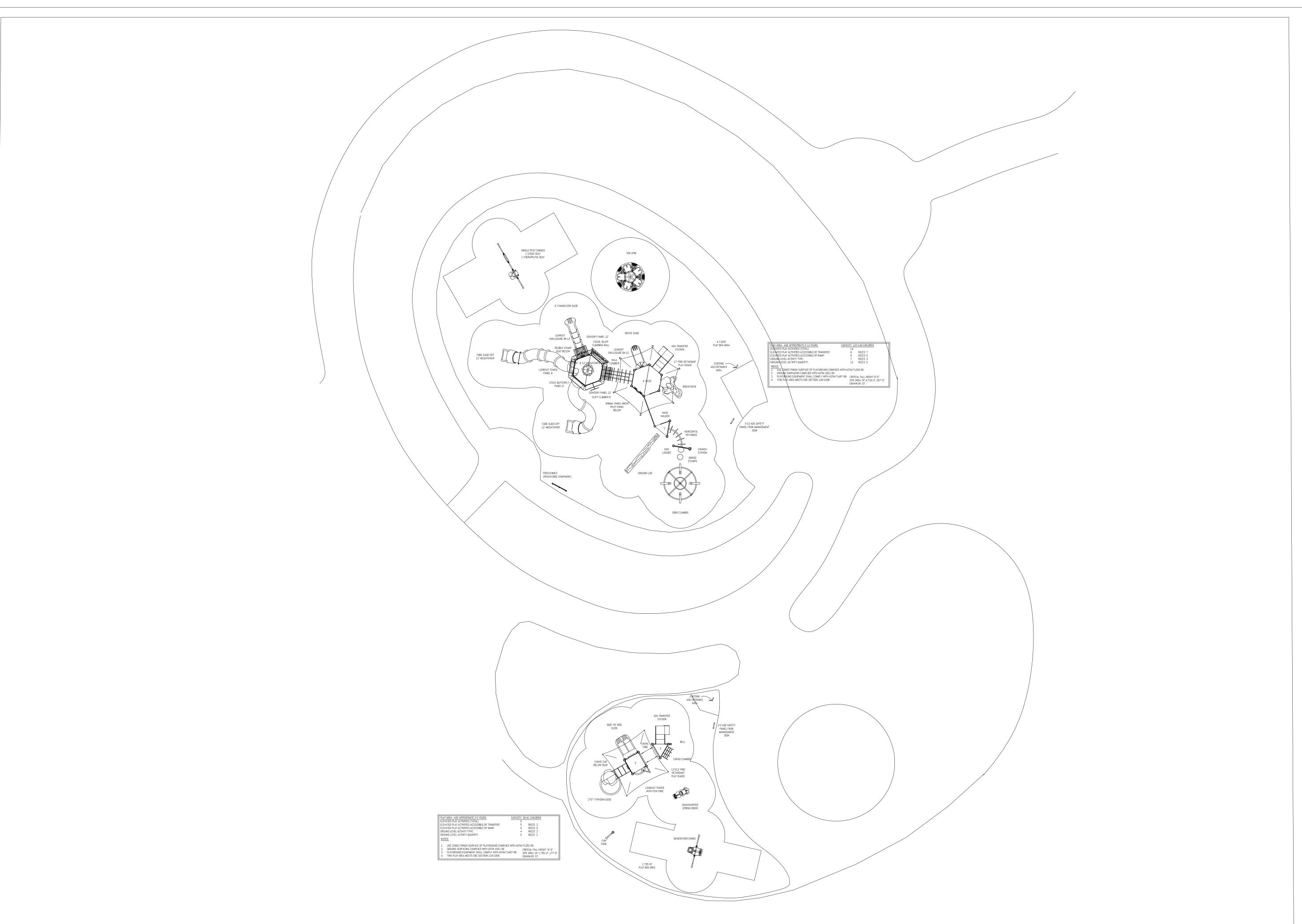














REVISION DATE

VAL VISTA COMMUNITY PARK APENDIX: PLAY AREA IMPROVEMENTS

DATE

Draft Site Improvement Plan 10/11/2022

PROJECT NO: 22-1172
DRAWN BY: DT

CHECKED BY: SCALE: 3/32" = 1'-0"

SHEET TITLE

SITE PLAN



0 8'